



Next meeting 3 Feb 2016 0600 PM to 0900 PM




Captain Rick Grassett

Rick, owner of Snook Fin-Addict Guide Service, Inc., is a full time fishing guide and outdoor writer based in Sarasota. He has been guiding since 1990 and is an Orvis-Endorsed fly fishing guide at CB's Saltwater Outfitters on Siesta Key in Sarasota. He is also a Federation of Fly Fishers certified instructor and an instructor at the Orvis-Endorsed Fly Fishing School at CB's Saltwater Outfitters. Specializing in fishing with flies and lures on light spinning tackle, he fishes the bays, back country and coastal gulf waters of Sarasota Bay, lower Tampa Bay and Charlotte Harbor in his 17' Action Craft flats skiff. Rick is a good friend of our club, so please join us for an interesting and informative presentation from one of the best. Rick will speak on winter fly fishing tactics and options; and, tie winter flies including, Grassett's Flats Minnow, Snook Minnow and Flats Bunny.







Annual Club Banquet 6 March. We will host our banquet again this year at Hunter's Green Country Club in New Tampa on Sunday, 6 Mar, 3pm. Tickets are \$40 for one and \$75 for two. Please sign up and pay at the next meeting or RSVP to me (walt.durkin@aol.com) and pay at the door. We will have appetizers at 3 and a buffet at 04:30. The buffet will include London Broil and sautéed chicken with prosciutto and Asiago cheese, roasted red potatoes and vegetables. Chocolate cake and key lime pie for desert along with coffee and tea. We will have a silent auction with a good selection of items that you may not need, but can't resist. We will also have drawings for some free stuff. This is a club fund raiser, so please join us for good food, fun and friends.

Directions to Our Meetings (0600pm): From I-75---Take Bruce B. Downs exit from I-75; go west 2 miles to traffic light, turn left on to Tampa Palms Blvd., then left on Compton Drive, and right at Compton Park. From I-275---Take Bearss East to Bruce. B. Downs; then Bruce B. Downs east/north to Tampa Palms Blvd. Rt. on Tampa Palms, then left on Compton Drive and right at Compton Park.

PRESIDENT'S MESSAGE

Welcome to February and cooler waters in the bay and Gulf. I hope you have enjoyed sight fishing our low winter tides.

Thanks to all who participated in our annual shad outing to the St John's river. We did not find many shad but had a great time camping out with good friends to swap stories around the fire.

I have seen few or no mullet on my favorite flats in Dec/Jan and consequently less game fish. A few mullet showed up last week and we did have one good day with about a dozen reds. Watch for more mullet to turn up after their spawn and you should fine reds and other fish with them.

We are collecting annual club dues in Jan/Feb, so please bring cash or your check book to the next meeting.

Please note my new email: walt.durkin@aol.com
// Walt Durkin



EVENTS

- Christmas Island trip, Feb 8-16
- Casting Clinic, 5 Mar, Maximo Park
- Club Banquet, 6 Mar, 3 PM
- Suncoast Fly Club Banquet, 2 Apr

OFFICERS AND DIRECTORS

President: Walt Durkin	813-476-7128
walt.durkin@aol.com	
Vice President: Ted Hagaman	813-920-7863
Treasurer: Rick Valeri	813-681-9143
Secretary: Dick Miekka	727-866-8682
Directors	
Patty Anderson	813-960-8523
Denise Bruner	813-989-2909
Bryon Chamberlin	813-361-8801
Pat Damico	727-504-8649
Robert Fischer	813-962-0185
Bruce Anderson	813-960-8523
Rick O'Hara	813-238-6763

2016 TBFFC MEETING DATES

This month's meeting is 3 February from 6 to 9 PM.

TBFFC NEWS & NOTES

St Johns River Shad Outing Report: 8-10 Jan.

We had a good turn out this year with about 15 folks from our club and about 40 others from clubs around the state. We fished Friday afternoon and Saturday with good weather. Rain came Saturday night, but we stayed dry under a nice shelter provided by Bryon and Erin. Robert brought his portable fire pit, which we used each morning to take off the chill. Robert cooked a seafood gumbo on Friday and Nick provide his seafood cioppino on Saturday. We ate and drank well. Shad fishing was a little slow, but the St Johns offered other species to fill in such as crappie, bass, bream and stripers. This is really a super fishery and reminiscent of old Florida. Ed Fisher had the catch of the trip with a 7 lb (big for the St Johns) stripped bass. We were a little early for peak shad fishing, so another weekend visit might be in order this spring. Thanks to Scott for hosting all the clubs on his beautiful 50 acres on the river.

Bighorn Rive Float trip 15-19 June. Jack Hexter is looking for two people to join him on a trip to the Bighorn River (Ft Smith, Montana). The web site for this lodge is http://bighornfly.com/ This is for four nights of lodging, three days of guided float trips with all meals included. If anyone needs rental rods, reels or waders that is included as well. He and his wife are traveling by camper and will arrive in Ft Smith on June 15, 2016. Obviously, there is one extra person already paid for by Jack, but to upgrade this to four people, which the lodge encourages, the additional charge is \$1295. He wants someone who will pay the upgrade as another couple or even just come out and fish on his dime with him. His current itinerary calls for arrival in Ft Smith on June 15, departing on June 19. Anyone interested can contact Jack via e-mail, i.hexter@verizon.net or 813-235-3358.

Casting Clinic 5 Mar at Maximo Park. Hosted by FFF certified master casting instructors. Free to FFF members or join FFF for the clinic.



TBFFC Cookbook Project

As the new year is off to a great start, so is a project that the fly fishing club has decided to take on. We are in the process of creating a club cookbook!

Now we all know first hand from the club's outings, camping trips, and the holiday parties that the club has plenty of great cooks, chefs, master of the grills and coleman stoves! How wonderful it would be to share all our best recipes with each other in our own signature book. We have enough members that if everyone participated we would have a great volume of culinary wealth.

We are asking members who enjoy a good meal to mail, email, or bring to the meeting up to 5 of your best recipes.

We will include your name on the recipe so make sure you provide it. If hand written, please write legibly so we will not make mistakes in deciphering the ingredients, leading to a kitchen disaster! Also be sure to include exact directions, including cooking times, oven temps and specific amounts of the ingredients. Recipes may be for appetizers, outdoor/camp grilling, salads, soups, main courses, deserts, or even drinks!

Depending on the response, we may not be able to include every recipe submitted, and we may not have time to test each of the recipes, so be sure all information to create the special dish is included.

If you have any great pictures of fish or club outings using your recipes, or a favorite fly fishing quote feel free to pass them along as well, to embellish the book.

We would like these sent within the next month, so we can get this project underway, so don't delay and forget or we will be missing out on your culinary finesse!

Send recipes to:

email: andersonmailbox@gmail.com

mail: Patty Anderson 11726 Lipsey Road Tampa, FL 33618







Tips for TBFFC

Eliminating slack is one of the five essentials of good fly casting. Whether on the grass with a practice fly or fishing, slack will ruin every cast. Slack must first be recognized before correcting or eliminating it. Starting a back cast with the rod too high, or back too far; not having a straight line from the rod tip to the fly; having the rod unload, or straighten, before changing direction during a cast; not having a straight line from your line hand to the stripping guide, especially when hauling; having the line fall before changing rod direction, and large rather than small loops are just some of the culprits. The best way to see these is on the grass, standing with your casting side foot back a little, and false casting with a short line, carefully observing your cast in both directions. Let out a foot of line at a time making small adjustments to keep things in harmony. Once slack appears, back up to your sweet spot and make necessary corrections. Mark your practice line with a 2 inch black marker as a reference for your next practice session and repeat in the future.

Random Thoughts from the Tying Bench

By C.W. "Don" Coleman


ASSEMBLING A FLY ROD — The best way to assemble a fly rod is to first connect the tip of the rod to the next section and the butt section last. You should twist each one quarter turn while pushing the sections together. Of course to disassemble the sections twist in the opposite direction. As wear occurs, tiny groves will form like a screw thread and keep the sections from separating in use. Assembling the sections by pushing them together forms straight groves and often results in loose connections during use. If a connection does become loose, wiping the male end of the connection with candle wax—not canning wax—will provide a temporary solution.

I have watched fly casters go through ridiculous—and often dangerous—motions trying to assemble a multi-piece fly rod while seated in a canoe or small boat. The best way is to lay all the loose sections in front of you and first put the reel on the reel seat. Then pull off about 20 feet of loose line and lay it on the floor. Thread the line through the guides on the butt section and through the guides on the next section in succession and assemble the two, and continuing until all the sections are connected.









overcast sky and calm conditions

Rosette spoonbills enjoying the day on the St John's





Fishing Report and Forecast "What a great time to go fishing!"

Capt Pat Damico provides this report from his Captain's Corner: As winter approaches, water starts to cool and baitfish are more scarce. Open-water temperatures drop faster, but some small baitfish, especially glass minnows, will be in canals and well-protected deeper areas, especially where the sun can warm the darker bottom. Seawalls, wooden structure such as docks, and boats with large hulls absorb heat, inviting fish to stay close. Our low tides are midday so bankers' hours might be in order for snook, reds and trout. As the tide comes in, feeding activity should increase. A water thermometer is a necessity. A few degrees makes a difference. Seek the warmest places. On the shallow grass flats, fish will be in sand holes, improving sight-fishing opportunities. Probe these with well-placed casts. A smooth surface with no wind might help fly casting, but larger fish will spook easier. A ripple on the surface will get you closer to fish. Fish on the windward side rather than in the lee because wind pushes plankton close to shore and available baitfish will be there feeding.

Captain Rick Grassett reports: You may find reds and big trout concentrated in potholes of Sarasota Bay in January. Action with trout, blues, Spanish mackerel, pompano and more on deep grass flats can be good depending on conditions. There should also be good catch and release snook action in rivers, creeks and canals this month, although fishing docks for snook and other species is also a good option. It may be worth checking the coastal gulf for tripletail, false albacore (little tunny) and more if it's warm.

Fishing Report and Forecast, cont.

Capt Rick cont: Reds should be a good option in Jan/Feb. You'll find them concentrated in potholes of north Sarasota Bay when the tide is low. Fly anglers should score with lightly weighted flies fished on a 10'-12' leader with a floating fly line. Reds feed on crustaceans this time of the year, so crab and shrimp fly patterns should work well. They may tail on shallow grass flats of Gasparilla Sound, north Sarasota Bay and lower Tampa Bay when the tide is low. You'll need flies with weed guards when targeting tailing reds since they are usually in thick turtle grass.

You may also find reds around docks, along with snook, sheepshead, flounder and more. Little Sarasota Bay has numerous oyster bars and docks that often hold reds, snook and sheepshead in January. Use floating fly lines and lightly weighted flies to fish around oyster bars and sink tip fly lines to fish docks. You're likely to find big trout in many of the same areas that you find reds. The same flies and techniques that are used for reds will also work for big trout.

2016 CALENDAR OF EVENTS

Jan 8-10

Jan 13

• Feb 8-14

Mar 5

Mar 6

Jun

Oct 29-Nov 4

Dec

Annual Shad Outing, St Johns river

FWC Snook Symposium

Christmas Island one week trip

Casting Clinic at Maximo Park

Annual Banquet

Lake Calm Outing

Xcalac Mexico Trip

Play Hooky at the Hatchery

Member Benefits

TBFFC is famous for its value and focus on the sharing of information, experience, and craftsmanship with its members. As a TBFFC member you will enjoy many benefits free or at nominal cost.

- Monthly Meetings with informative speakers
- •Fishing Trips Sponsored by Members and the Club
- Group Clinics and Workshops
- •Fly Tying Lessons
- One-On-One Fly Casting Lessons
- Shirts and Hats with club logo

Capt. Nick Angelo

- •80-page Beginner's Basic Skills Instruction Manual
- Annual Banquet

Fly Fishing Guides

(813) 230-8473

Sapti Mon / mocio	(010) 100 0 170
Capt. Pat Damico	(727) 504-8649
•Capt. Bryon Chamberlin	(813) 361-8801
 Capt. Rick Grassett 	(941) 923-7799
Capt. John Hand	(239) 842-7778
Capt. Frank Rhodes	(863) 967-4258
Capt. Greg Peterson	(423) 432-1973
Capt. Russ Shirley	(727) 343-1957
Capt. Keiland Smith	(863) 944-7475

Fly Casting Coaches

Dade City	
Jeff Janecek	352-588-3866
South Tampa	
Steve Parker	813-287-5583
North Tampa	
Robert Fischer	813-962-0185
Dan Lagace	813-929-6605
Leigh West	813-971-8697
St. Petersburg	
Capt. Pat Damico	727-504-8649
Polk County	
Capt. Frank Rhodes	863-967-4258


Corporate Sponsors

These companies sponsored the Tampa Bay Fly Fishing Club. Some are members of the club. We urge you to patronize them.

- 3-WAY CONSTRUCTION, Robert Fischer PO Box 342774, Tampa, 33694, (813) 495-5685.
- ALLIGATOR BOB'S Gourmet Alligator Meat Snacks, (813) 986-3008, WWW.GATORBOB.COM
- AWESOME FISHING ADVENTURES, Capt. Keiland Smith, (863) 944-7475
- BARBED STEEL CHARTERS, Capt. Bryon Chamberlin, (813) 361-8801, captbryon@yahoo.com...
- REDFISH LANDING GUIDE SERVICE, Capt. John Hand www.RedfishLandingGuideService.com, (239) 842-7778
- CAPT. RUSS SHIRLEY, (727) 343-1957 www.captruss.com
- FLINT CREEK OUTFITTERS, 1502 N. West Shore Blvd., Tampa, 33607, (855)-892-7226, www.flintcreekoutfitters.com
- THE FLY GUY, Capt. Pat Damico, (727) 504-8649 www.captpat.com, pat4jaws@hotmail.com
- SNOOK FIN-ADDICT GUIDE SERVICE, Capt. Rick Grassett, (941) 923-7799, www.snookfin-addict.com
- SWANN'S FLY FISHING SHOP, Jim Swann, 13650 South 98 Bypass, Dade City, 33525, (352) 567-6029









The Fly Guy Capt. Pat Damico

2981 E. Vina del Mar Blvd. St. Pete Beach, FL 33706 Tel. 727–504–8649 Hppt://captpat.com pat4jaws@hotmsail.com









2014 Member Application	n	
Tampa Bay Fly Fishing Clu	ıb	
Name:		Date:
Mailing address:		_
City:	State:Zip:	_
Hm.Phone:	_Wk. Phone:	_
Email address:		_
Type of Membership:		
Please Check: One Year	Five Year	
Please list names you wis	h to include in family membe	ership
Annual Dues: \$25.00 Indi	vidual Membership	
\$35.00 Fan	nily Membership	
\$95.00Cor _l	porate Single Membership	
(includes o	ne membership and Ad Space	e)
\$120.00 Cd	orporate Double Membership	
(includes tv	vo memberships or family me	embership and
Ad Space in Newsletter)		
Five-year dues	s: \$100.00 Individual Memb	ership
	\$140.00 Family Membersh	nip
Please make check payak	ole to: Tampa Bay Fly Fishing	Club C/o Rick Valeri, 1404
Oxfordshire Ct. Brandon,	33510	